

# **Knee Soft Tissue Injury**

This is a sprain to your knee.

### **Healing:**

It can take 6-12 weeks for this injury to heal, depending on the severity of the injury.

Smoking will slow down your healing. We would advise that you stop smoking while your fracture heals. Talk to your GP or go to www.smokefree.nhs.uk for more information.

## Pain and swelling:

Your knee will be swollen and you will have some pain. Swelling is often worse at the end of the day. Taking pain medication, elevating your knee and using ice or cold packs will help. More information is on the next page.

It is normal to have mild pain and swelling for 3-6 months.

## Walking and your brace:

You are allowed to put weight through your leg. You may find it easier to use crutches in the early stages. You will need to pace your activity until your pain and movement is better.

You may have been given a knee brace in A&E. This can be used to help manage your symptoms in the early stages. Try to stop using the brace as soon as you can.



#### **Exercises:**

It is important to start exercises as soon as possible. Instructions are on the next page.

#### Follow up:

Due to Covid-19 we have changed how we follow up patients with this injury. If an appointment is required this will arranged. Most soft tissue knee injuries get better with self-management. Please follow this care plan. If you have continued pain or instability 12 weeks after injury please contact our team.

#### **Any questions:**

If you are concerned about your symptoms, unable to follow this rehabilitation plan or have pain other than at your knee, please contact the Virtual Fracture Clinic team.



## Caring for your injury

**If provided, use your brace for comfort.** This video provides you with a guide for fitting your brace: <a href="https://vimeo.com/386673392">https://vimeo.com/386673392</a>. Try to stop using the brace as soon as you can. Remove your brace to wash, dress and do your exercises. You should stop using the brace by 6 weeks after injury at the latest.

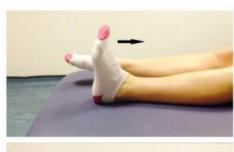
**Using a cold pack will help with your pain and swelling.** You can use an ice pack or bag of frozen peas wrapped in a damp towel. Put this on your knee for up to 15 minutes every few hours. Make sure the ice is not in direct contact with your skin.

**Try to rest your knee**, especially in the first 24-72 hours. Raise your leg on a stool or cushions to that it is above the level of your hip. This will help to reduce your swelling.

#### **Exercises:**

Early exercise is important to recover movement and promote circulation. This will reduce the risk of developing a Deep Vein Thrombosis (blood clot).

Do these exercises 3-4 times a day. Start straight away, you do not need to push into pain.



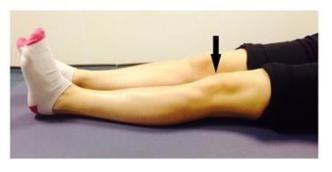
# **Ankle Exercises**

Rest with your leg supported.

Point your foot up and down. Repeat this 10 times.



# **Static Quadriceps Exercise**



Rest with your leg supported and straight. Gently tense the muscles in your thigh and try to straighten your knee further. Hold for 5 seconds and repeat 7-10 times.





### **Inner Range Quads Exercise**

Place a rolled up towel or small pillow under your injured knee.

Tense your thigh muscle and try to straighten your knee. Keep the back of your knee in contact with the towel/pillow.

Repeat 10 times. If you can, try to hold your knee straight for 5 seconds.



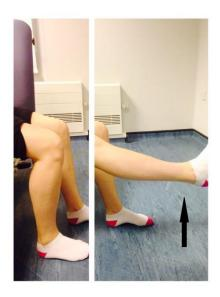
### **Knee Flexion and Extension:**

Sit or lie with your legs out stretched.

Bend and straighten your injured leg. Go as far as you feel comfortable.



Repeat 7-10 times.



#### Seated knee flexion and extension:

When you can do the first knee bending exercise easily, you can progress to this exercise.

Sit on a chair or on the edge of your bed. Bend and straighten your knee, lifting your heel off the floor.

Repeat this 10 times.

If you can, try holding your knee straight for 5 seconds.



## **Frequently Asked Questions**

## I am struggling with my brace. What do I do?

Please contact the Virtual Fracture Clinic.

### I am concerned about my rehabilitation. What do I do?

If you are struggling with pain, swelling, instability after 12 weeks, please contact us.

## When can I start driving?

You can return to driving when:

- You are no longer using your brace,
- You can walk comfortably
- You can perform an emergency stop pain free.

Always test your ability to drive in a safe environment first.

### How can I get a certificate for work?

You can get a fitness for work statement from your GP or the doctor at your Fracture Clinic appointment.

## What do I do with my brace and crutches when I no longer need them?

We are not able to use brace again. These should not be return to the hospital.

Crutches can be returned to the Fracture Clinic or A&E.

#### **How do I contact the Virtual Fracture Clinic?**

Call 01273 696955 extension 63428.

Email bsuh.fracturecare@nhs.net